# Ready Bake Product Catalogue





### **OUR STORY**

Ready Bake was established in 1987, by the late John Kennedy. John recognised the need for frozen unbaked pastry products while operating his bakery in Brisbane, Australia.

Ready Bake prides itself on producing premium quality pastry products. Our aim is to create pastry products that ultimately saves our customers time, labour and to provide convenience for their business. Our quality pastry products are consistently blended to ensure that you can rely on them every time. We use and perfect traditional recipes to create innovative products to meet industry demands.

Here at Ready Bake, we develop and sustain relationships with our customers which are built on trust and respect. Ready Bake is cognisant of customer needs and this is reflected through high levels of customer service, product development and innovation.



### MEASURE THE SIZE OF YOUR SHELLS BELOW

0	0	10	20	30	40	50	60	70	80 9	0 1	00 1	110 12	20 1	30	140	150	160	170	180	190	20	0 210	2	20	230	240	250	260	
СМ		ınlını	ııılıııı	ımlının	ınlınını	uluuu	uluuuu					duuuul		1111111	шІшш	ШШШ	шиш	umlum	ШШШ			mmulu		<u> </u>	ıııılıııı	шІш	uuluu	шШш	Ш
IN																													
0	0		0	1		02		03			04		05			06			07		1	08			09		10		

### CONTENTS

READY BAKE RECIPES...

### READY BAKE

Gluten Free	02
/egan & Gluten Free	04
/egan	05
00% Butter Sweet Shortbread Pastry	06
00% Butter Sweet Chocolate Shortbread Pastry	08
Quiche Pastry Shells	10
Savoury Shortcrust Pastry Shells	12
Savoury Shortcrust Pie Shells & Puff Tops	14
Puff Pastry & Butter Puff Pastry	16
Sweet Filled Butter Puff Pastry	17
Sausage Rolls & Pasties	18
Profiteroles & Éclairs	20
inger Food	22
Baking Instructions	23
RB BAKED	
Baked Shortbread	26
Baked Chocolate Shortbread	28
Baked Savoury	30
Baked Gluten Free	32
eatures & Benefits	34

### **GLUTEN FREE - SWEET**



Innovative, fresh and delicious; our range of 100% Gluten Free Sweet and Savoury Shells are available in a variety of different shapes and sizes. Using only the highest quality and grade of gluten free flours, our Company team of Chefs have crafted and perfected a world class Gluten Free Pastry Shell range.

From canapé and finger food events to buffets, morning and afternoon tea platters, and plated entrées and desserts, our Gluten Free range is so versatile, it can be used in most applications throughout the foodservice industry.

### Recipe ideas for Gluten Free tart and tartlets are:

- Sundried Tomato and Cheddar Savoury Quiche recipe on page 40
- Pecan Tart recipe on page 41
- Farmhouse Cheese and Spinach Quiche
- Macadamia Nut Caramel Tarts
- Passionfruit Curd Meringue Tarts



These functional shells can either be pre-baked then filled with a cold-set fill, or a raw fill can be placed in the raw shell, then baked.



### **GLUTEN FREE - SAVOURY**



Product code Quantity GFQSQ50 128

50mm Square Savoury Shell

Shell depth: 30mm Product volume (liquid): 42q

Quantity Product code GFRQ105F

105mm Rectangle Fluted Savoury Shell

Shell depth: 23mm Product volume (liquid): 74g



Product code Quantity GFPB99

99mm Savoury Pie Shell

Quantity

10

Shell depth: 31mm Product volume (liquid): 140g

209mm Savoury Pie Shell

with matching Puff Pie Top

Product volume (liquid): 450q

Product code

GFPBT209

Shell depth: 21mm



Product code GFPBT99

99mm Savoury Pie Shell with matching Puff Pie Top

Quantity

Quantity

20

Shell depth: 31mm Product volume (liquid): 140q



Product code

GFSR150

150mm Beef Sausage Roll

Product weight: 160g



### **VEGAN & GLUTEN FREE**

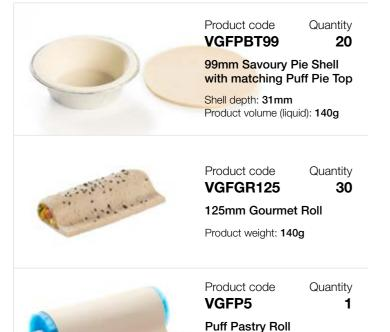


Ready Bake's Vegan & Gluten Free Pastry has been developed for the growing population seeking vegan & gluten free food options. Without compromising on taste or quality, these products provide a convenient solution for your business to cater for both vegan & gluten free customers.



## Recipe ideas for the Vegan & Gluten Free range include:

- Vegetable Curry Pie recipe on page 38
- Roast Vegetable Mille-Feuille with Beetroot Relish
- Spinach, Chickpea & Sweet Potato Rolls



Product dimensions: 4.7m. x 360mm x 2.75mm\*

Product weight: 5kg



### **VEGAN**



Ready Bake's Vegan Pastry has been created specially to suit vegan palates. Made using a mix of the finest plant-based ingredients, this light and flaky pastry can be used for a variety of vegan applications.

### Recipe ideas for the Vegan range include:

- Garden Vegetable Vegan Quiche
- Vegan Vegetable Curry Pie



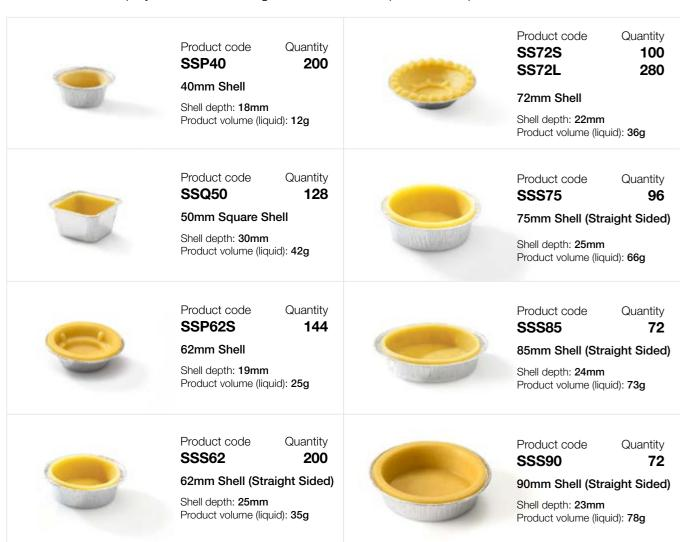


Garnish with seeds to identify as vegan product.



### 100% BUTTER SWEET SHORTBREAD PASTRY

Ready Bake's 100% Butter Sweet Shortbread Shell range is known, admired and utilised by top Chefs from not only Australia, but also globally. Developed by our Company Founder, the late John Kennedy, and perfected from traditional quality ingredients over the past 36 years, our 100% Butter Sweet Shortbread Shell range will add quality and class to your desserts. Our Butter Sweet Shortbread Shells are available in a large variety of shapes and sizes. Renowned for their versatility, these shells can be used for finger food functions, buffets, dessert display cabinets, morning and afternoon tea platters and plated desserts.







Product code Quantity **SS92** 

92mm Shell

Shell depth: 24mm Product volume (liquid): 74g



Product code Quantity

243mm Shell

Shell depth: 39mm Product volume (liquid): 1050a



Product code Quantity SS100F 81

100mm Fluted Shell

Shell depth: 18mm Product volume (liquid): 70g



Quantity Product code **SSS260** 

260mm Shell

Shell depth: 24mm Product volume (liquid): 790g



SS102L 102mm Shell

**SS102S** 

Product code

Shell depth: 27mm Product volume (liquid): 100g

Quantity

44

12



Shortbread Sheets

Product dimensions:

400mm x 450mm x 3mm\*

Quantity

128

Product weight: 700g



Product code Quantity RSS105F

105mm Rectangle Fluted Shell

Shell depth: 23mm Product volume (liquid): 74g



Product code BSSS62

62mm Baked Shell (Straight Sided)

Shell depth: 21mm Product volume (liquid): 25q



Product code Quantity **SSS190** 

190mm Shell (Straight Sided)

Shell depth: 35mm Product volume (liquid): 550q

\*Product dimensions are an approximate guide **QUICK TIP** 

> Avoid placing hot filling into shells, cool first for an even bake.

**p.** 06 filling, topped with a gold dusted chocolate sphere


### 100% BUTTER SWEET CHOCOLATE SHORTBREAD PASTRY

Our traditional 100% Butter Sweet Shortbread Pastry has been modified to create a mouth-watering Chocolate Shortbread recipe. Using our traditional Butter Shortbread recipe, we have added the highest grade and quality coco powder, chocolate concentrate paste and chocolate essence, to produce a distinguished dark chocolate colour, flavour and aroma.

Our Chocolate Butter Shortbread Shell varieties are perfect for morning and afternoon tea platters, plated desserts, buffets and as a point of difference to your dessert range. Ready Bake's quality 100% Butter Chocolate Shortbread Shell range is readily used throughout Hotels, Function Centres and Caterers, Restaurants, Bakeries and Patisseries.

### Recipe ideas for this unique range include:

- Raspberry Mousse Tart with Cherry Compote recipe on page 48
- Asian Inspired Panna Cotta Tart recipe on page 49
- White Chocolate Sambuca Mousse with Cafe Latte Ganache
- Poached Pear and Caramel Cheesecake
- Crème Brulee Tart





Product code

Shell depth: 24mm

SSCH85











### **QUICHE PASTRY SHELLS**

Our Quiche Pastry has been crafted using butter and quality ingredients to produce a rich, soft and crumbly pastry, ideal for fresh egg based quiches, European pies or just as a soft buttery tart base filled with a delicious wet savoury filling. Cracked pepper and mixed herbs have been added for a point of difference and to enhance the traditional authenticity of this delicious product.

Our versatile Quiche Shells are widely utilised by Hospitals and Health Care Facilities, Function Centres and Caterers, Restaurants and Cafes, Bakeries and Patisseries.

### Recipe filling ideas include:

- Caramelised Onion and Dijon Quiche recipe on page 45
- Barramundi, Persian Feta and Basil Pesto Quiche
- Slow Cooked Beef Cheek and Pepper Berry Jus
- Spicy Chicken and Asparagus Quiche



Add egg mix when tray is in the oven, so fill does not spill over.



Product code Quantity QSP40 200

40mm Shell

Shell depth: 18mm Product volume (liquid): 12g



Product code **QSS90** 

90mm Shell (Straight Sided)

Quantity

Quantity

Quantity

120

Shell depth: 23mm Product volume (liquid): 80g



Product code Quantity QSP62S 144 250 QSP62L

62mm Shell

Shell depth: 19mm Product volume (liquid): 25g



Product code Quantity **QS99** 144

99mm Shell

Shell depth: 31mm Product volume (liquid): 140g



Product code Quantity 200 **QSS62** 

62mm Shell (Straight Sided)

Shell depth: 25mm Product volume (liquid): 35g



QS102

Product code

102mm Shell Shell depth: 26mm

Product volume (liquid): 100g



Quantity Product code **QSS75** 

75mm Shell (Straight Sided)

Shell depth: 25mm Product volume (liquid): 66g



Product code Quantity **QS243** 

243mm Fluted Shell

Shell depth: 40mm Product volume (liquid): 1050g

Product code QD285

285mm Quiche Disk

Product volume (liquid): 1050g (If shaped into a foil)

**p.** 11

### SAVOURY SHORTCRUST PASTRY SHELLS

Our premium Savoury Shortcrust recipe has been developed for simplicity of use and a second to none baked finish. Carefully selected premium fats and flours are gently mixed, rested, and then stamped into our easy-to-bake and serve foils.

Ready Bake never cuts corners when producing our first class products and this is reflected in our finished Savoury Shortcrust shells. When baked, our delicious pastry will hold firm, yet have a soft mouth feel and a delicate savoury flavour to compliment your choice of filling.

### Recipe ideas include:

- Beetroot Cured Salmon and Crème Fraiche Tartlets
- Slow Cooked Massaman Duck Tartlets
- Thai Chilli Sand Crab Savoury Tartlets



Product code PBSQ50 50mm Square Shell

Quantity 128

Shell depth: 30mm Product volume (liquid): 42g



Product code PBS75

75mm Shell (Straight Sided)

Shell depth: 25mm Product volume (liquid): 66g



Product code PBS62

Quantity 200

62mm Shell (Straight Sided)

Shell depth: 25mm Product volume (liquid): 35g



Product code PBS90

Quantity 72

Quantity

90mm Shell (Straight Sided)

Shell depth: 23mm Product volume (liquid): 80g



Matching top for the

62mm pie shell

**QUICK TIP** 

Product code **PT62** 

Do not allow any fill to go between the foil and the pastry, to prevent the pastry sticking to the foil.

Quantity

200

62mm Puff Pastry Pie Top

Product weight: 10g



Product code

**QS120F** 

48

Quantity

Quantity

120mm Fluted Shell

Shell depth: 20mm Product volume (liquid): 110g



Product code

BPBSQ42 140

42mm Baked Square Shell

Shell depth: 18mm Product volume (liquid): 10g



# 99mm Pie Shell - PB99 120mm Puff Pie Top - PT120 with a chicken and vegetable filling 125mm Pie Shell with matching Puff Pie Top - PBTD with a chunky beef and mushroom filling 102mm Pie Shell - PB102 120mm Puff Pie Top - PT120 with a classic minced beef filling

### SAVOURY SHORTCRUST PIE SHELLS & PUFF TOPS

Our Savoury Pie Shell range is available in a number of unique shapes and sizes. Using the same quality recipe as our Shortcrust Pastry Shells, this variety is more commonly used as a finished savoury pie to be served on a plate in a Pub or Club, sold in a Bakery or Patisserie out of a pie warmer, or used and sold in Butcheries, Cafes or Takeaway outlets. Baking temperatures and cooking times will vary depending on the type of oven you bake your pies in.

Remember to open your steam vent fully on your oven to allow any excess steam to disperse through the vent. This will help dry bake your pastry to develop a superior tanned and caramelised finish to your pie.

### Recipe ideas for your Pies include:

- Chicken and Vegetable recipe on page 42
- Lamb Shank and Rosemary
- Thai Red Curry Scallop



Ensure the pastry shells are defrosted, the fill is at room temperature, and the pie top is scored to allow steam release.



**p.** 15

### PUFF PASTRY & BUTTER PUFF PASTRY

Ready Bake is known and trusted for having one of the highest quality hand sheeted Puff and Butter Puff Pastry products in the Australian market. Made with only the highest grade of triple filtered fats, and finest blended wheat flours, we achieve a clean quality palate taste.

Our sheeting technique combined with our choice of only the finest quality ingredients create the perfectly flaked pastry - the only option when searching for a quality Puff Pastry. So versatile; our Puff Pastry can be used either hot or cold, for savoury dishes or sweet delights.

# Recipe ideas for Puff and Butter Puff Pastry include:

- Wild Mushroom Vol au Vent with Port Cream Sauce - recipe on page 44
- Spinach and Feta Tarte Soleil
- Traditional Vanilla Slice with White Chocolate Fondant
- Crystallised Ginger and Apple Turnovers
- Apple and Cinnamon Galette
- Vanilla Pear Tarte Tatin



Defrost to 4 degrees Celsius to peel away from the plastic.



### **SWEET FILLED BUTTER PUFF PASTRY**

Ready Bake's Apple & Custard Sweet Lattice has been made using our famous Butter Puff Pastry. This delicious product can be served as an individual dessert or portioned up as a sweet finger food option.





Add almond flakes before baking, and finish with a fondant.

Apple & Custard - SLAC

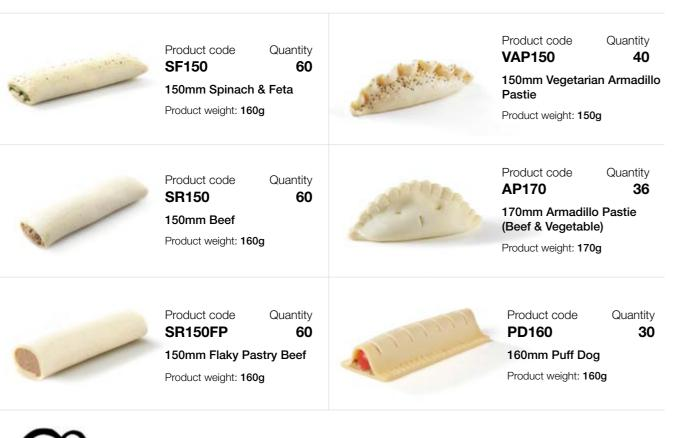
### **SAUSAGE ROLLS & PASTIES**

Our quality Sausage Rolls & Pasties are produced using our famous and original recipe, following a careful method and technique of hand sheeting the Puff Pastry. Flavours in our range include Spinach and Feta Gourmet Rolls, Australian Beef Sausage Rolls, and Flaky Butter Puff Pastry Beef Sausage Rolls.

We also use a light and tasty Puff Pastry for our Pasties range. Flavours in our range include our Australian Beef & Vegetable Pasties, and our Vegetarian Pasties made with a uniquely seasoned lentil mash and vegetable filling.

A new addition to this range is the Puff Dog. Ready Bake is combining our hand sheeted puff pastry in a lattice design with a locally sourced Smokey Frankfurter. To compliment this, we have added a house made mustard and cheese sauce that makes this product a great addition to any businesses' product offering.

These Rolls and Pasties are commonly found in Australian Bakeries, Patisseries, Cafes and Takeaway outlets. A handy tip for functions and a cost saving option using a premium product is to take our Rolls and cut into small bite sized portions, place on a baking tray, bake until golden brown and serve as mini sausage rolls.





Brush with a fresh egg wash to achieve a golden brown bake.



### **PROFITEROLES & ÉCLAIRS**

### **VARIETY PROFITEROLE PACKS**



Product code

Quantity 120

120

Variety Profiterole Pack

Average product size: 40mm Average product weight: 28g

### FLAVOURS

- 1. Patisserie Cream
- 2. Wild Strawberries & Cream
- 3. Chocolate Caramel
- 4. Chocolate Royale
- 5. Cherry Coconut
- 6. Chocolate Orange



Quantity Product code EUP

European Profiterole Pack

Average product size: 40mm Average product weight: 28g

### **FLAVOURS**

- 1. Turkish Delight
- 2. Irish Cream
- 3. Tiramisu
- 4. Nougat
- 5. Lemon Curd
- 6. Pistachio

Our Pastry Chefs have developed a versatile unfilled profiterole that has a neutral flavour, so can be used as either sweet or savoury. This product is a great option for a traditional Croquembouche.



### INDIVIDUAL PROFITEROLES & ÉCLAIRS

Simple, classy and mouth-watering, our Profiteroles are made using our secret Choux Pastry recipe, hand filled with flavoured patisserie cream, topped with a high quality couverture chocolate ganache, then hand finished with chocolate piping and toppings.

Our Éclair range is also hand filled Choux Pastry with a vanilla patisserie cream and couverture chocolate ganache topping.



Filled profiteroles and éclairs are best served at 2 degrees Celsius.

PΕ



Product code Quantity

Patisserie Cream Profiterole

Product size: 40mm Product weight: 24g

**PPC** 



Quantity Product code PRU

**Unfilled Small Profiterole** 

Product size: 40mm Product weight: 6g



Product code

Quantity

Petite Éclair

Product size: 50mm Product weight: 15g



Product code Quantity **PCR** 

Chocolate Royale Profiterole Product size: 40mm

Product weight: 28g



Quantity Product code

Unfilled Large Éclair

Product size: 160mm Product weight: 21g



Product code

Mini Éclair

Product size: 75mm Product weight: 19g



Product code **PCTC** 

**Bavarian Custard Profiterole** 

Quantity

Product size: 40mm Product weight: 34g



### **FINGER FOOD**



Ready Bake's range of Finger Foods offer convenience and elegance in two sensational flavours. The Puff Pastry Triangle size is ideal for functions and buffets where Chefs would like to serve slightly larger than finger food pieces.



Product code Quantity

CSML

100

Chef's Selection Minted

Product size: **70mm** Product weight: **40g** 



Product code **SFTS** 

Quantity **120** 

Spinach & Feta Triangle

(Small)

Product size: **125mm** Product weight: **40g** 



### **BAKING INSTRUCTIONS**

For best results, thaw all pastry products prior to baking - approximate thawing times listed below.

Product	Thawing (Minutes)	Baking Temperature (°C)	Baking Time (Minutes)	Method
Gluten Free Shells (Small)	30	Unfilled 160 / Filled 150-170	12-14	Upright on a flat baking tray
Gluten Free Shells (Medium)	30	Unfilled 160 / Filled 150-170	14-20	Upright on a flat baking tray
Gluten Free Savoury Pie Shells (Medium)	30	Filled 200-210	17-20	Upright on a flat baking tray
Gluten Free Savoury Pie Shells (Large)	30	Filled 200-215	20-24	Upright on a flat baking tray
Vegan & Gluten Free Pie Shells (Medium)	30	Filled 200-210	18-20	Upright on a flat baking tray
Sweet Shortbread Shells (Small)	30	Unfilled 160 / Filled 150-170	8-12	Upright on a flat baking tray
Sweet Shortbread Shells (Medium)	30	Unfilled 160 / Filled 150-170	12-16	Upright on a flat baking tray
Sweet Shortbread Shells (Large)	30	Unfilled 160 / Filled 150-170	20-30	Upright on a flat baking tray
Butter Quiche Shells (Small)	30	Unfilled 150 / Filled 180	8-12	Upright on a flat baking tray
Butter Quiche Shells (Medium)	30	Unfilled 150 / Filled 180	12-16	Upright on a flat baking tray
Butter Quiche Shells (Large)	30	Filled 180	35-45	Upright on a flat baking tray
Savoury Shortcrust Shells (Small)	30	Unfilled 160 / Filled 150-170	12-16	Upright on a flat baking tray
Savoury Shortcrust Shells (Medium)	30	Filled 180-200	14-20	Upright on a flat baking tray
Savoury Pie Shells (Medium)	30	Filled 210-215	18-20	Upright on a flat baking tray
Savoury Pie Shells (Large)	30	Filled 210-215	20-25	Upright on a flat baking tray
Puff & Butter Puff Pastry	30	200-215	As per application	Upright on a flat baking tray
Sweet Filled Butter Puff Pastry	20	200	15-17	Upright on a flat baking tray
Sausage Rolls (Large)	60	200-210	18-20	Ensure filling is thoroughly baked
Pasties	60	210	15-17	Ensure filling is thoroughly baked
Puff Dog	30	200-210	13-15	Upright on a flat baking tray
Finger Food	20	200	12-14	Upright on a flat baking tray
Triangle (Small)	30	200	12-14	Upright on a flat baking tray

<sup>\*</sup>Please note the above oven temperatures and baking times are a guide only.


### Shell Sizing:

- Small = 40mm to 62mm
- Medium = 72mm to 130mm
- Large = 190mm to 260mm

p. 22

Spinach & Feta Triangles (Small) - SFTS

p. 23



### BAKED 100% BUTTER SWEET SHORTBREAD PASTRY SHELLS

Ready Bake's Butter Sweet Shortbread Pastry is known, trusted, admired and utilised by top Chefs throughout Australia and globally. Our 100% Butter Sweet Shortbread Pastry is a mix of premium quality ingredients including rich creamy butter, creating a pastry that is light and sweet, with traditional flavour and texture.

After baking, we coat the inside of the sweet shells with a specially designed white chocolate coating. This will enhance the pastry resilience to moisture, while providing an increased natural flavour, ensuring the shells stay crisp for longer.

Using our traditional recipes, the Company's team of Chefs have precision crafted the RB Baked Butter Sweet Shortbread Shell range. These shells are available in a variety of shapes & sizes and come packed in user friendly trays that allow for filling and garnishing directly into the packaging itself.

Being a versatile product, our Baked Butter Sweet Shortbread Shells can be used for finger food functions, buffets, dessert display cabinets, morning and afternoon tea platters, and plated desserts.





Product code Quantity BSS32 252 32mm Round Shell Shell depth: 18mm Product volume (liquid): 6q Quantity Product code **BSS40** 150



Product code Quantity BSS80 80mm Round Shell

Shell depth: 18mm Product volume (liquid): 41q





Product code Quantity BSSR97

97mm Rectangle Shell

Shell depth: 18mm Product volume (liquid): 29a





**p.** 27

Product code BSS46

40mm Round Shell

Product volume (liquid): 13g

Shell depth: 18mm

Quantity

120

46mm Round Shell

Shell depth: 18mm Product volume (liquid): 15g







**QUICK TIP** 

Simply fill and garnish in the plastic trays, no need to remove from packaging until ready to serve.

Quantity Product code **BSS56** 

56mm Round Shell

Shell depth: 18mm Product volume (liquid): 23q







### BAKED 100% BUTTER SWEET CHOCOLATE SHORTBREAD PASTRY SHELLS

The RB Baked Shells range also includes our 100% Butter Sweet Chocolate Shortbread Pastry. Using our traditional Butter Shortbread recipe, we have added the highest grade and quality cocoa powder, chocolate concentrate paste, and dark chocolate essence, to produce a distinguished dark chocolate colour, flavour and

After baking, we coat the inside of the shell with dark chocolate to enhance the flavour, overall quality and integrity of our customers finished product.

Our Baked Chocolate Butter Shortbread Shell varieties are perfect for morning and afternoon tea platters, plated desserts, buffets and as a point of difference to your dessert range. These delectable shells can be used throughout Five-Star Hotels, Function Centres and Caterers, Restaurants, Bakeries and Patisseries.





Product code Quantity BCH40



Shell depth: 18mm Product volume (liquid): 13q





Product code Quantity BCHR97

97mm Rectangle Shell

Shell depth: 18mm Product volume (liquid): 29g

**QUICK TIP** 





Product code BCH46

120

Quantity

Quantity

46mm Round Shell

Shell depth: 18mm Product volume (liquid): 15g









Decorate your chocolate shortbread shells by dipping the shell rim in melted white chocolate before filling.

56mm Round Shell

Product code

BCH56

Shell depth: 18mm Product volume (liquid): 23g

Product code BCH80

Quantity

80mm Round Shell

Shell depth: 18mm Product volume (liquid): 41a





### **BAKED SAVOURY PASTRY SHELLS**

Our Baked Savoury Pastry has been precision crafted using butter and quality ingredients to produce a rich, soft and crumbly pastry, ideal for egg based quiches, European pies or just as a soft buttery tart base filled with a delicious cold savoury filling.

The inside of our Baked Savoury Pastry Shells are coated with a savoury glaze which protects the pastry from the moisture of the filling, preserving the structure of the shell and providing the ideal taste, texture and presentation of our customers finished product.

These versatile shells can be widely utilised by Five-Star Hotels, Function Centres and Caterers, Restaurants and Cafes, Bakeries and Patisseries.





Product code Quantity **BQ32** 252
32mm Round Shell

Shell depth: 18mm Product volume (liquid): 6g

Quantity **150** 

40mm Round Shell

Product code

BQ40

Shell depth: 18mm Product volume (liquid): 13g 9

Product code Quantity **BQR52** 192

Quantity

52mm Rectangle Shell

Product code

80mm Round Shell

Product volume (liquid): 41q

Shell depth: 18mm

**BQ80** 

Shell depth: 18mm Product volume (liquid): 19g





Product code Quantity **BQ46** 120

BQ46 120 46mm Round Shell

01--11--1--11--40-----

Shell depth: 18mm Product volume (liquid): 15g

Product code **BQ56** 

Quantity

56mm Round Shell

Shell depth: 18mm Product volume (liquid): 23g







Add raw egg mix and place back in oven, at a lower temperature for a longer than normal time, to bake out filling.

**.** 30

### BAKED 100% GLUTEN FREE SAVOURY & SWEET PASTRY SHELLS

Innovative, fresh and delicious; our exclusive RB Baked range of 100% Gluten Free Pastry Shells are available in Butter Shortbread, Chocolate Shortbread, and Savoury flavours. Using only the highest quality and grade of gluten free flours, incorporating an innovative blend of tapioca, rice and potato flours, our Company team of Chefs have crafted and perfected a world class gluten free pastry.

The RB Baked 100% Gluten Free Sweet & Savoury Pastry Shells are baked, coated, and then packaged in user friendly heat sealed trays, maximising freshness and overall quality of the product.

From canape and finger food events, to buffets, morning and afternoon tea platters, and plated entrées and desserts, our Baked Gluten Free range is so versatile it can be used in most applications throughout the foodservice industry.



### **GLUTEN FREE SAVOURY**

Product code Quantity BGFQ40 150 40mm Round Shell Shell depth: 18mm Product volume (liquid): 13q Quantity Product code

BGFQ56 56mm Round Shell

Shell depth: 18mm Product volume (liquid): 23g



Quantity Product code BGFQ80

80mm Round Shell

Shell depth: 18mm Product volume (liquid): 41g





Quantity Product code 192 BGFQR52 52mm Rectangle Shell

Shell depth: 18mm Product volume (liquid): 19g





### GLUTEN FREE SWEET SHORTBREAD

Product code Quantity BGFS40 150

40mm Round Shell

Shell depth: 18mm Product volume (liquid): 13q





GLUTEN FREE CHOCOLATE SHORTBREAD

Quantity

Quantity

150

40mm Round Shell

Product code

BGFCH40

Shell depth: 18mm Product volume (liquid): 13q





Product code

BGFS56

Quantity

56mm Round Shell

Shell depth: 18mm Product volume (liquid): 23g





Product code Quantity BGFCH56

56mm Round Shell

Shell depth: 18mm Product volume (liquid): 23g





Product code BGFS80

Quantity

80mm Round Shell

Shell depth: 18mm Product volume (liquid): 41g





Product code BGFCH80

80mm Round Shell Shell depth: 18mm







Garnish differently to identify finished gluten free product from gluten product when preparing both at the same time.

**p.** 33

### FEATURES & BENEFITS


Ready Bake is committed to providing our customers with the highest quality pastry shells precision crafted right here in Australia. The RB Baked Shells range has been designed to supply our customers with a unique high end boutique pastry, giving them the base to create their own masterpiece.

### RB Baked Shells Range

- Pastry shells are pre-baked generating cost efficiencies.
- Pastry shells are coated with a white chocolate coating for the sweet shortbread, a dark chocolate coating for the chocolate shortbread and a savoury glaze for the savoury range. This enhances the overall quality of our customers finished product.
- The sweet shortbread and chocolate shortbread shells are made with 100% butter.
- Available in a range of diverse shapes and sizes to meet any application.
- Innovative packaging where the pastry shells are packed into user-friendly, heat sealed trays so you can simply fill and serve.
- 100% Australian made.
- Ability to be stored at ambient or frozen temperatures.
- Versatile for any foodservice and bakery application.

### Why Choose Us?

- All Ready Bake's products are Australian made and produced in Brisbane, QLD.
- We provide professional customer service and technical product support.
- Our diverse product mix meets demands across the foodservice market.
- We utilise quality Australian raw materials in our products.
- We actively engage in environmentally friendly initiatives throughout our manufacturing facility.
- BSI Certified and Export accredited.
- Halal Certification Authority of Australia.
- Strict Quality Assurance to ensure the best products possible.
- We provide customers with consistency and continuity of supply.
- Well trained national sales team, who combined have been working in the foodservice industry for over 150 years.
- Innovative new products.
- Producing pastry products for the foodservice marketplace for the past 36 years.





# **VEGAN & GLUTEN FREE VEGETABLE CURRY PIE**

### Ingredients

- 16 Ready Bake 99mm Vegan & Gluten Free Pie Shells with Puff Pastry Tops (VGFPBT99)
- 1kg butternut pumpkin peeled & 1cm diced
- 3 carrots peeled & diced
- 1 whole cauliflower cut into small florets
- 2 leeks washed & diced
- 2 x 240g tins chickpeas drained
- 1L coconut milk unsweetened
- 2 tsp minced garlic
- ½ tsp dried chilli flakes
- 2 tsp ground turmeric
- 1 tsp ground cumin
- 1 tsp ground cardamom
- ½ tsp ground cinnamon
- ½ tsp ground nutmeg
- 2 tbsp brown sugar
- 4 tbsp gluten free cornflour (mix cornflour with ½ cup cold water to form a cornflour slurry)
- Salt & pepper (for seasoning)
- 1 tbsp olive oil
- Sesame seeds or poppy seeds to garnish pie tops



- 1. Preheat your oven to 200-210°C.
- 2. Place diced pumpkin, diced carrot and cauliflower florets onto a baking tray and drizzle with a little olive oil. Place in oven and cook for 20-25 minutes until vegetables are caramelised and just cooked (do not overcook the vegetables).
- 3. In a large saucepan place ½ tsp olive oil and washed & diced leeks and minced garlic. Cook until the leek is soft.
- 4. Add all dried & ground spices (dried chilli, ground turmeric, ground cumin, ground cardamom, ground cinnamon, ground nutmeg) and brown sugar to the leek and cook for a further 2 minutes.
- 5. Add coconut milk to the leek and spices and bring to the boil.
- 6. Once coconut milk has begun boiling, turn heat down and add cornflour slurry to thicken mix. Bring mix back to the boil and cook until mix thickens and coats the back of the spoon.
- 7. Add all cooked vegetables (pumpkin, carrot and cauliflower) and drained chickpeas to thickened mix. Season to taste with salt & pepper. Set aside to cool to room temperature.
- 8. Place the Vegan & Gluten Free Savoury Pie Shells and Puff Pastry Tops onto a baking tray to thaw to room temperature.
- 9. Once pie shells have thawed, fill each shell with room temperature curry vegetable pie mix.
- 10. Submerge puff pastry tops in a bowl of water briefly to wash off any excess rice flour and to ensure a proper seal between the pie bottom and pie top.
- 11. Place puff pastry top onto pie bottom and cut two small air holes into pie top using a pair of scissors. Glaze pie top with almond milk if desired.
- 12. Garnish pie tops with either sesame seeds or poppy seeds (optional).
- 13. Bake at 200-210°C for 18-20 minutes.

# GLUTEN FREE SUNDRIED TOMATO AND CHEDDAR SAVOURY QUICHE

### Ingredients

- 24 Ready Bake 105mm Gluten Free Rectangle Fluted Savoury Shells (GFRQ105F)
- 600ml pouring cream (please note thickened cream contains gluten)
- 200ml fresh eggs (approximately 4 large eggs)
- 350g sundried tomatoes
- 350g grated cheddar cheese
- ½ tsp salt
- ¼ tsp pepper

### Method

- 1. Preheat your oven to 150-170°C.
- 2. Place the Gluten Free Rectangle Fluted Savoury Shells on a baking tray to thaw to room temperature.
- 3. Crack your eggs and place into a plastic or metal jug (approximately 4 large eggs) making up 200ml in volume. Add the pouring cream, salt and pepper and blend until ingredients are combined.
- 4. Drain any excess oil off the sundried tomatoes and place on paper towel to remove all the oil. Roughly chop the sundried tomatoes into smaller pieces.
- 5. Mix the grated cheddar cheese with chopped sundried tomatoes and add evenly into the thawed Gluten Free Rectangle Fluted Savoury Shells.
- 6. Pour the egg and cream mix evenly into the shells over the cheddar cheese and sundried tomatoes.
- 7. Bake at 150-170°C for 18-20 minutes.



### **GLUTEN FREE PECAN TART**

### Ingredients

- 60 RB Baked 56mm Gluten Free Sweet Shortbread Shells (BGFS56)
- 90g butter melted
- 360g brown sugar
- 400ml eggs (approximately 8 large eggs)
- 3 tsp vanilla essence
- 480g golden syrup
- 600g whole pecan nuts

- 1. Preheat your oven to 140°C.
- 2. Remove the Baked Gluten Free Sweet Shortbread Shells from plastic insert and place the shells on a baking tray. If stored frozen, allow the shells to thaw to room temperature.
- 3. Place melted butter and brown sugar into a bowl and mix.
- 4. Add eggs and vanilla essence and mix to combine.
- 5. Finally add golden syrup and mix to combine.
- 6. Add the pecan nuts evenly into all shells.
- 7. Pour the caramel mix evenly into all shells over the pecan nuts.
- 8. Bake at 140°C for 10-14 minutes.
- 9. Cool down in the refrigerator/ cold room, then garnish and serve.



### CHICKEN AND VEGETABLE PIE

### Ingredients

- 12 Ready Bake 130mm Oval Savoury Pie Shells and Puff Pastry Tops (PBOT)
- ½ cup plain flour
- ½ tsp cayenne pepper if you like it hotter or not add or subtract
- ½ tsp salt
- 3 large chicken breasts skin off
- 2 tbsp butter
- 4 tbsp olive oil
- 1 leek (white part only) finely diced
- 2 carrots diced
- 150g peas

- 200ml chicken stock
- 200ml cream
- 2 tbsp chopped parsley or chives
- 1 egg yolk
- 50ml milk

### Method

- 1. Combine flour, cayenne pepper and salt in bowl. Dice chicken into 2-3cm pieces. Add chicken to flour mix and toss. Shake off any excess flour.
- 2. Heat 1 tbsp of butter and 2 tbsp of the olive oil in large frying pan over high heat. Add chicken and stir fry for approximately 3-4 minutes. Remove chicken from pan and set aside. You may need to cook off in 2 batches.
- 3. Return pan to medium heat and add the rest of the butter and oil. Add leeks, carrots and peas, and cook until softened. Add stock and cream, simmer gently for 5 minutes, then return chicken to the pan and cook for further 3-4 minutes until mix starts to thicken.
- 4. Remove from heat, season to taste and stir in chopped parsley or chives. Let cool to room temperature. The mix will go quite thick, but this is okay.
- 5. Preheat your oven to 210-215°C. Place Oval Savoury Pie Shells and Puff Pastry Tops onto a baking tray to thaw to room temperature.
- 6. Once filling is at room temperature, spoon filling into thawed pie shells.
- 7. Submerge puff tops into water to wash away any rice flour (this ensures the pie top seals to the pie bottom).
- 8. Place puff tops on pie shells and brush with beaten egg and milk. Then using a pair of scissors, create a steam hole on top of each pie.
- 9. Bake at 200-215°C for 18-20 minutes or until golden & puffed.



### **HOUSE MADE PIE AND A HALF**

### Ingredients

- 20 Ready Bake 125mm Savoury Pie Shells and Puff Pastry Tops (PBTD)
- 100ml cooking oil
- 2 brown onions diced
- 4 garlic cloves chopped
- 3kg rump steak diced
- 280g tomato paste
- 5L tap water
- 1L tap water
- 700g Maggi Classic Rich Gravy Mix
- 300g cornflour
- 2 eggs
- 150ml milk

- 1. Add the cooking oil into a cooking pot and heat until almost smoking.
- 2. Add the onion and garlic and fry off until brown.
- 3. Add the beef and allow to cook for 20 minutes, add tomato paste, then add the 5L of water.
- 4. Simmer the mix until tender.
- 5. Mix the 1L of tap water with the Maggi Classic Rich Gravy Mix and cornflour.
- 6. Turn off the heat and whisk gravy slurry into the pie mix.
- 7. Let mixture sit until cool, then place in cold room/ refrigerator.
- 8. Preheat your oven to 210-215°C. Place Savoury Pie Shells and Puff Pastry Tops onto a baking tray to thaw to room temperature.
- 9. Take pie mixture out of the fridge and bring to room temperature before filling the pie shells.
- 10. Submerge puff tops into water to wash away any rice flour (this ensures the pie top seals to the pie bottom).
- 11. Place puff tops on pie shells and brush with beaten egg and milk. Then using a pair of scissors, create a steam hole on top of each pie.
- 12. Bake at 210-215°C for 18-20 minutes.



### WILD MUSHROOM VOL AU VENT WITH PORT CREAM SAUCE

### Ingredients

- 1 carton of Puff Pastry Sheets (PSH) or 1 Puff Pastry Roll (P10 or BP10)
- 2 eggs
- 2 tbsp milk
- 600ml cream
- 1 clove garlic

### 2 red onions

### Vol au Vent Method

- 1. Preheat your oven to 200°C.
- 2. Defrost a Ready Bake Puff Pastry Sheet or cut a portion of pastry off a Ready Bake Puff Pastry Roll.
- 3. Take a tear drop shape pastry cutter and cut the puff pastry, then place it on a greased or silicon lined baking tray.
- 4. Take the same size pastry cutter and cut an identical size, then take a slightly smaller cutter and cut a hole in the middle of the pastry.
- 5. Make a small egg wash and brush the mixture over the base cut pastry. Place the other cut pastry, with the hole in the middle, on top of the base to make a base and top, then brush with the egg wash.
- 6. Bake at 200°C for around 10-12 minutes.

### Sauce Method

- 1. Clean and wash the mushrooms, shake the water off then slice into strips.
- 2. Finely dice the onion and garlic.
- 3. Heat a heavy bottom cooking pot and add the olive oil. Heat until hot, not too hot so the oil is smoking, then add the diced onion and garlic and fry off. Just before browning, add the mushrooms and cook for around 5 minutes.
- 4. Add the tawny port and reduce the port by two thirds, then add the cream and further reduce by half or until the sauce becomes thick. This stage may take around 15 minutes.
- 5. Turn the heat off and add the sea salt, cracked pepper and chopped chives.
- 6. Spoon the wild mushroom mix into the vol au vent shells and serve.

### Makes approximately 20 vol au vents

100g shitake mushrooms

• 200g field mushrooms

250ml tawny port

Cracked pepper

Chives - chopped

Sea salt

# 100g swiss brown mushrooms

### CARAMELISED ONION AND DIJON QUICHE

### Ingredients

10 Ready Bake 75mm Butter Quiche Shells (QSS75)

### Egg Filling

- 2 eggs
- 150ml milk
- 50ml cream
- ½ tsp Dijon mustard
- Salt & pepper to taste

### Filling

- 150g feta cheese cubed
- 30g mature cheddar cheese grated
- 80g bresaola diced
- 80g onions diced
- 1 tsp brown sugar
- 40ml red wine vinegar

- 1. Preheat your oven to 180°C.
- 2. Place the Butter Quiche Shells on a baking tray to thaw to room temperature.
- 3. Add all the egg mix ingredients into a jug and whisk until smooth.
- 4. Sauté onions over low heat with 1 tsp of brown sugar and 40ml red wine vinegar until soft and caramelised.
- 5. Sauté bresaola until all the moisture has evaporated.
- 6. Add the cubed feta and grated cheddar cheese to the thawed Butter Quiche Shells. Mix the onion and bresaola together and add on top.
- 7. Poor egg mix over filling and up to the top edge of the pastry.
- 8. Bake at 180°C until pastry and egg mix are baked (around 12-14 minutes).
- 9. Cool slightly, garnish and serve.



### **DARK CHERRY FRANGIPANE TART**

### Ingredients

- 1 Ready Bake 190mm Butter Shortbread Shell (SSS190)
- 85g almond meal
- 85g icing sugar sifted
- 85g butter cubed, soft
- 85ml eggs beaten
- 350g tin dark pitted cherries well drained
- Almond flakes enough to top the tart

### Method

- 1. Preheat your oven to 150-170°C.
- 2. Place the Butter Shortbread Shell on a baking tray to thaw to room temperature.
- 3. Mix almond meal, icing sugar, butter and eggs until they come together. Careful not to cream the mixture.
- 4. Pour mix into the thawed Butter Shortbread Shell, leaving approximately ½ cm from the top of the shell, and spread evenly.
- 5. Top with cherries.
- 6. Finish with almond flakes.
- 7. Bake at 150-170°C for approximately 20-25 minutes.



### MANGO BAVAROIS WITH MANGO GLAZE

### Ingredients

- 20 Ready Bake 75mm Butter Shortbread Shells (SSS75)
- 6 eggs yolks
- 1/4 tsp vanilla beans
- 125g sugar
- 250ml milk
- Zest from 2 lemons
- 200ml mango puree
- 4 leaves gelatine or 7g powder gelatine
- 250ml fresh cream

### Mango Glaze

- 200ml mango puree
- ½ tbsp powder gelatine

### Method

- 1. Preheat your oven to 160°C. Place the Butter Shortbread Shells on a baking tray to thaw to room temperature.
- 2. Once thawed, bake Butter Shortbread Shells unfilled at 160°C for 12-16 minutes.
- 3. Cream the egg yolks, vanilla beans and sugar.
- 4. Bring the milk, lemon zest and mango puree to the boil, then slowly whisk the hot milk into the sugar/ yolk mix.
- 5. Place mixture in a pot on the stove and thicken on a gentle heat, being careful not to split the egg custard. Your mixture is ready when it coats a stirring spoon.
- 6. Soak your gelatine in a small amount of water. Once dissolved, add into the warm custard and mix well. Cool custard mix by putting bowl on ice.
- 7. Whip the cream to a stiff peak then fold into the cooled custard mix.
- 8. Place the mango bavarois mix into pre-baked Butter Shortbread Shells and set in refrigerator/ cold room.

### Mango Glaze

- 1. Add the gelatine into a small amount of water. Heat in a microwave for 15 seconds or until the gelatine dissolves. Mix the gelatine with the mango puree and pour a thin layer over the top of the mango bavarois.
- 2. Set again in refrigerator/ cold room, then garnish with diced mango and meringue and serve immediately.



# RASPBERRY MOUSSE TART WITH CHERRY COMPOTE

### Ingredients

• 60 RB Baked 46mm Chocolate Shortbread Shells (BCH46)

### Raspberry Mousse

- 1000g raspberry puree
- 320g sugar
- 30g gelatine
- 160g egg whites
- 1000g cream

### Cherry Compote

- 750g cherries in syrup
- 100g sugar
- 5g vanilla
- 2 slices orange skin
- Juice of 1 orange
- 3g cinnamon powder
- 20g arrowroot

### Method

### To make the mousse:

- 1. Boil sugar and water to 118°C, pour syrup down the side of mixing bowl into egg whites, whipping at high speed. Set aside.
- 2. Dissolve gelatine in warm water then add to the raspberry puree and mix.
- 3. Whip cream until it forms soft peaks, then fold through raspberry mixture.
- 4. Fold Italian meringue through raspberry mixture, then cool in fridge.
- 5. Pipe raspberry mousse into Baked Chocolate Shortbread Shells. Set aside in fridge.

### To make the compote:

- 1. Separate cherries from juice, keeping the juice.
- 2. Add cherry juice, sugar, vanilla, orange skin, orange juice and cinnamon to a saucepan and heat through until sugar is dissolved.
- 3. Remove orange skin and add arrowroot to thicken compote. Add cherries to the sauce.
- 4. Cool compote to room temperature, then pour into serving dish.
- 5. Garnish raspberry mousse tarts with chocolate decoration.
- 6. Serve immediately or store in an airtight container in the refrigerator/ cold room for later use.



### **ASIAN INSPIRED PANNA COTTA TART**

### Ingredients

- 12 Ready Bake 85mm Chocolate Shortbread Shells (SSCH85)
- 2 cinnamon sticks
- 4 star anise
- 1 lemon grass stick
- 10g galangal root
- 300ml full cream milk
- 300ml thickened cream
- 70g caster sugar
- 7.5g gelatine
- 20ml water
- 100g chocolate to coat pastry shells

- 1. Preheat your oven to 160°C.
- 2. Place the Chocolate Shortbread Shells on a baking tray to thaw to room temperature.
- 3. Once thawed, bake Chocolate Shortbread Shells unfilled at 160°C for 12-16 minutes.
- 4. Allow to cool, then coat with chocolate to seal.
- 5. Bash the lemon grass to release flavour and cut galangal into pieces. Place in pot with milk, sugar and cream.
- 6. Heat milk, sugar and cream with all spices until just about boiling.
- 7. Remove from heat and leave the liquid to infuse all the flavours for 1 hour.
- 8. Add gelatine to water and allow to bloom.
- 9. Strain liquid and discard spices.
- 10. Add gelatine to liquid and stir to combine.
- 11. Pour liquid into pre-baked Chocolate Shortbread Shells and place in the refrigerator/ cold room to set.
- 12. Garnish and serve, or store in an airtight container in the refrigerator/ cold room for later use.





### **COMPANY PROFILE**

Ready Bake is a 100% Australian owned and operated manufacturer of premium frozen baked & unbaked pastry products.



Ready Bake has continued to develop and extend its product range and is now recognised throughout Australia as a leader in premium quality pastry products. Our diverse product range includes Gluten Free Sweet & Savoury Pastry, Vegan & Gluten Free Pastry, Butter and Chocolate Shortbread, Quiche, Savoury Pie Shells, Puff & Butter Puff Pastry, Sausage Rolls & Pasties, Choux Pastry, Finger Food, and our innovative range of RB Baked Shells.

Our products deliver quality, time saving pastry solutions to a variety of food service providers including Bakeries, Patisseries, Caterers, Function Centres, Restaurants, Cafes, Hotels, Clubs, Pubs, Health Care and Schools in Australian and overseas markets.

Ready Bake is accredited by BSI for Food Safety System Certification 22000 (FSSC 22000).



Ready Bake Pty Ltd ABN 50 010 338 360

110 Northlink Place, Virginia, QLD 4014, Australia PO Box 440, Virginia BC, QLD 4014, Australia

**Head Office** 

Email: sales@readybake.com.au

Telephone: 1800 651 044 or 07 3265 9777

Website: readybake.com.au